# **COMMUNITY SURVEY**

FINAL RESULTS— PREPARED FOR THE SEPTEMBER 08, 2014 DISTRICT GOVERNING BOARD WORK SESSION

### SURVEY COMMUNICATION

## Verde Independent

### PrescottValleyTribune





# What's your opinion, Yavapai County?



Complete the Yavapai College District Governing Board's survey about its goals: **education**, **economic development**, **and cultural enrichment**. Are those the right goals for the College? Here's your chance to weigh in.







The Daily Courier

90K direct mail pieces; online ads; print ads; radio PSAs; Chambers of Commerce emails; Social Media postings

# FINDINGS: ENDS

- There is strong support for the Governing Board Ends.
  - More than 9 in 10 people agree with the Education Ends.
  - More than 7 in 10 people are in agreement with the Economic Development and Cultural Enrichment Ends.

# FINDINGS: PARTICIPATION AND SATISFACTION

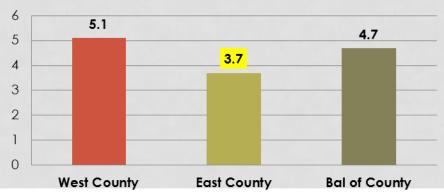
### Participation

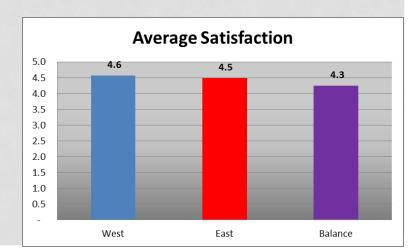
- Yavapai County participates in more college services than our national peers
  - East County participates less than West or Balance
  - Men participate less
  - New people participate less

#### Satisfaction

- Overall residents are very satisfied with YC Services
- Residents are less satisfied with Economic Development (3.7)



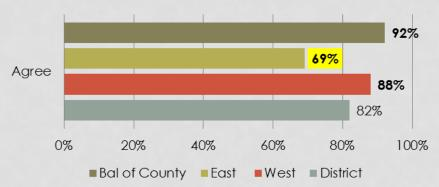




# FINDINGS: YC IS MAKING YAVAPAI COUNTY A BETTER PLACE

- Though still in agreement, East County residents are less in agreement that the West Region or Balance of County
  - No differences between Eastern communities
  - E-W education and median income levels are similar
  - East has 10% more free/ reduced school lunches





#### RECOMMENDED ACTIONS

- Improve marketing and outreach to all regions of Yavapai County.
- 2. Explore expanded access to CTE programs in the East County.
- 3. Expand community event opportunities in the East County.
- 4. Review and improve course scheduling to increase availability and reduce cancellations.

#### RECOMMENDED ACTIONS

- 5. Now that the Sedona Center land situation has been resolved, develop appropriate programming for the center.
- 6. Continue to be price-conscious for tuition & fees, as well as all other services provided.
- 7. Continue to demonstrate and improve quality of academic offerings.

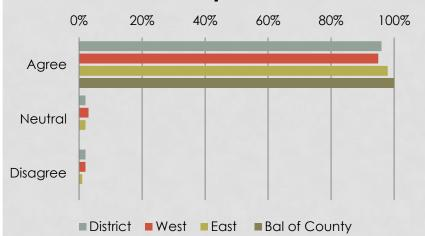
# QUESTIONS AND DISCUSSION

## **DEMOGRAPHICS**

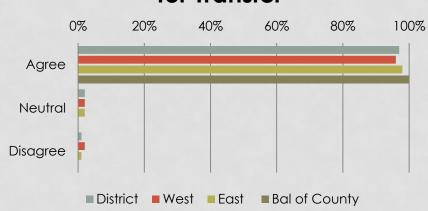
		Median	Average	Educational Attainment % of Pop. with a
East County	Population 2014		Household Income	bachelors or higher
Camp Verde	11,205	\$41,651	\$57,623	10.9%
Clarkdale	4,190	\$48,883	\$63,427	13.5%
Cottonwood	11,542	\$41,057	\$52,758	11.7%
Sedona	10,382	\$56,579	\$116,224	39.3%
West County	4-14-15			A STATE OF
Chino Valley	11,064	\$46,153	\$64,825	13.0%
Dewey-Humboldt	4,057	\$44,065	\$56,647	11.5%
Prescott	40,901	\$48,122	\$66,575	26.6%
Prescott Valley	39,551	\$49,375	\$61,418	12.0%
Source: The Right Site	e, Easy Analytic Softwa			

#### **EDUCATION ENDS**

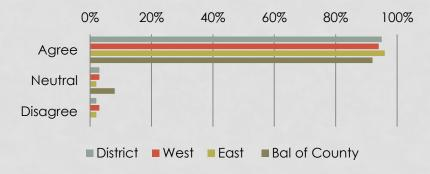




# YC Should Prepare Students for Transfer

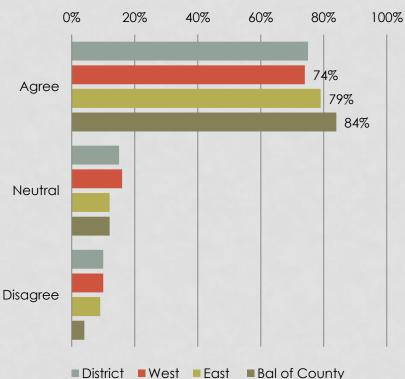


# YC Should Provide Opportunities for Personal Enrichment

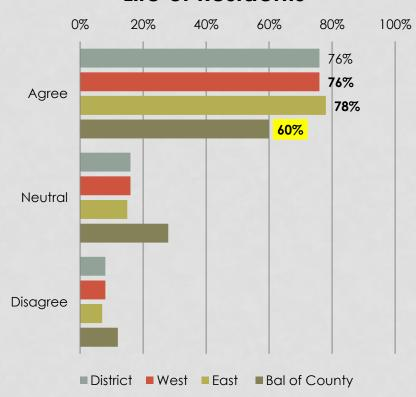


## ECONOMIC/CULTURAL ENDS





# YC Should Enhance Cultural Life of Residents



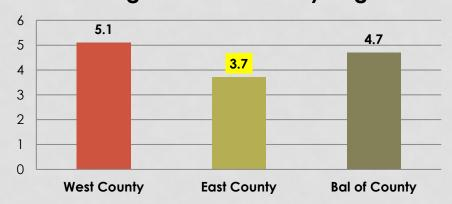
Average # of Services by Region

Average # of Services by Gender

Average # of Services by Age Group

Average # of Services by Residency

#### Average # of Services by Region

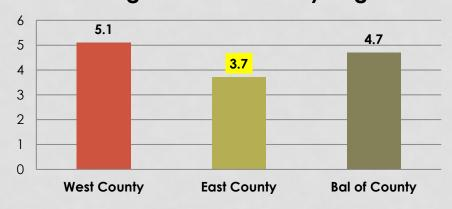


Average # of Services by Age
Group

Average # of Services by Gender

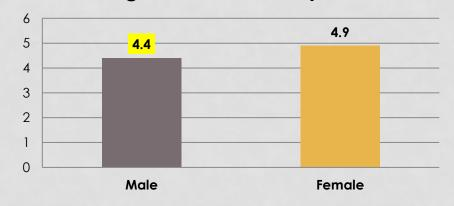
Average # of Services by Residency

#### Average # of Services by Region




Average # of Services by Age
Group

#### Average # of Services by Gender

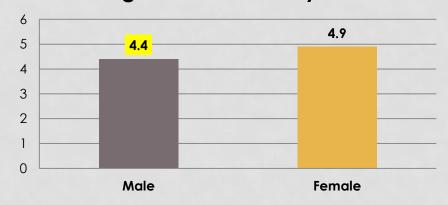


Average # of Services by Residency

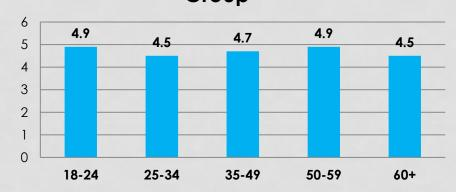
#### Average # of Services by Region



#### Average # of Services by Gender

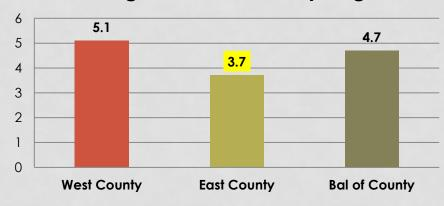


# Average # of Services by Age Group

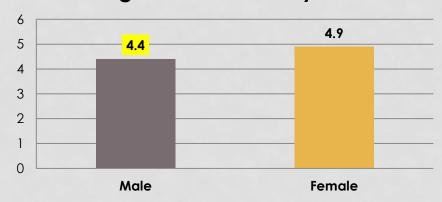


# Average # of Services by Residency

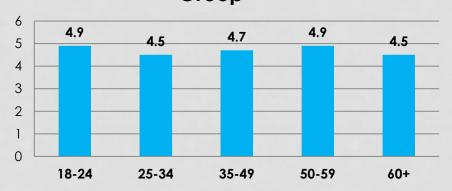
#### Average # of Services by Region



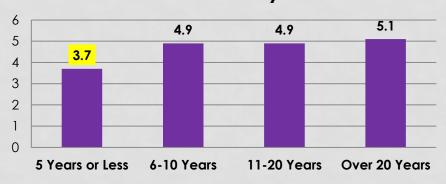
#### Average # of Services by Gender



Average # of Services by Age
Group



## Average # of Services by Residency

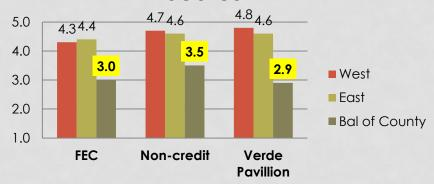


Satisfaction by Region - Scores <4

Satisfaction by Gender - Scores < 4

Satisfaction by Age - Scores < 4

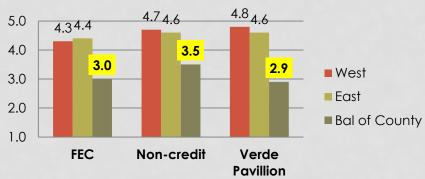
# Satisfaction by Region - Scores <4



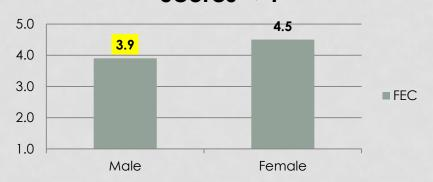
Satisfaction by Age - Scores < 4

# Satisfaction by Gender - Scores < 4

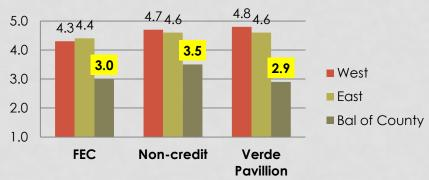




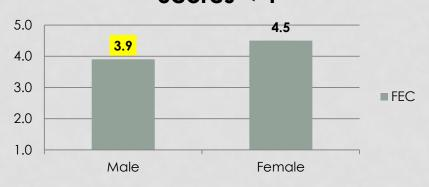
# Satisfaction by Gender - Scores < 4



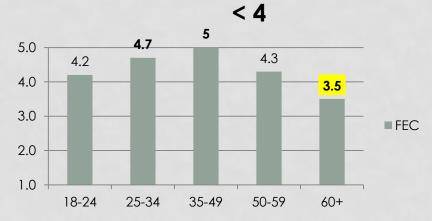




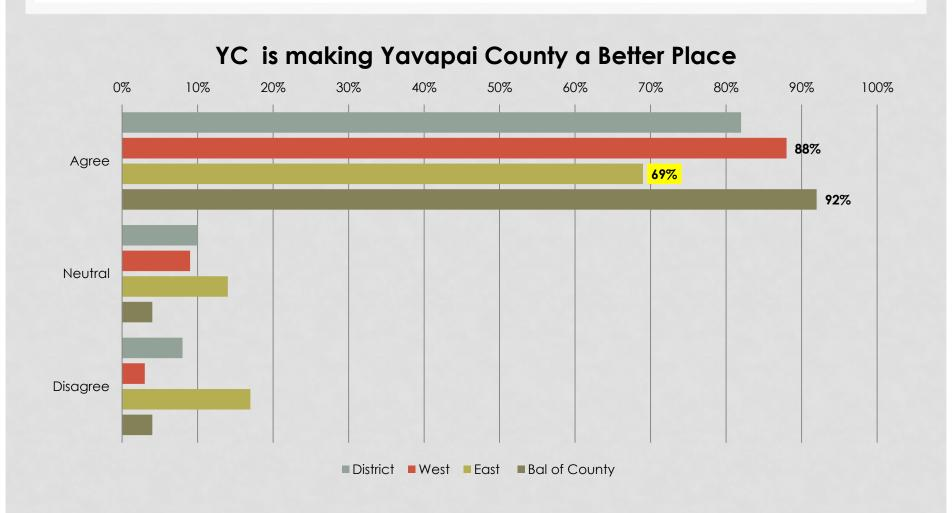
# Satisfaction by Gender - Scores < 4



#### Satisfaction by Age - Scores



### **OVERALL SATISFACTION**



#### WHAT CAN YC DO TO IMPROVE?

#### **East County Themes**

- Programming (151)
- Scheduling Issues (52)
- Not Enough East County Taxes Spent in East County (41)
- Improve Marketing/Outreach (30)

#### **West County Themes**

- Lower Pricing (32)
- Keep/More Art (28)
- Academic Quality (20)
- Improve Marketing/Outreach (19)